




Count how many











1

2


4


5


Seomra Ranga

© Seomra Ranga 2021 www.seomraranga.com


Match the numbers




























© Seomra Ranga 2021 www.seomraranga.com


Match the pictures Seomra Ranga © Seomra Ranga 2021 www.seomraranga.com









Match the numbers

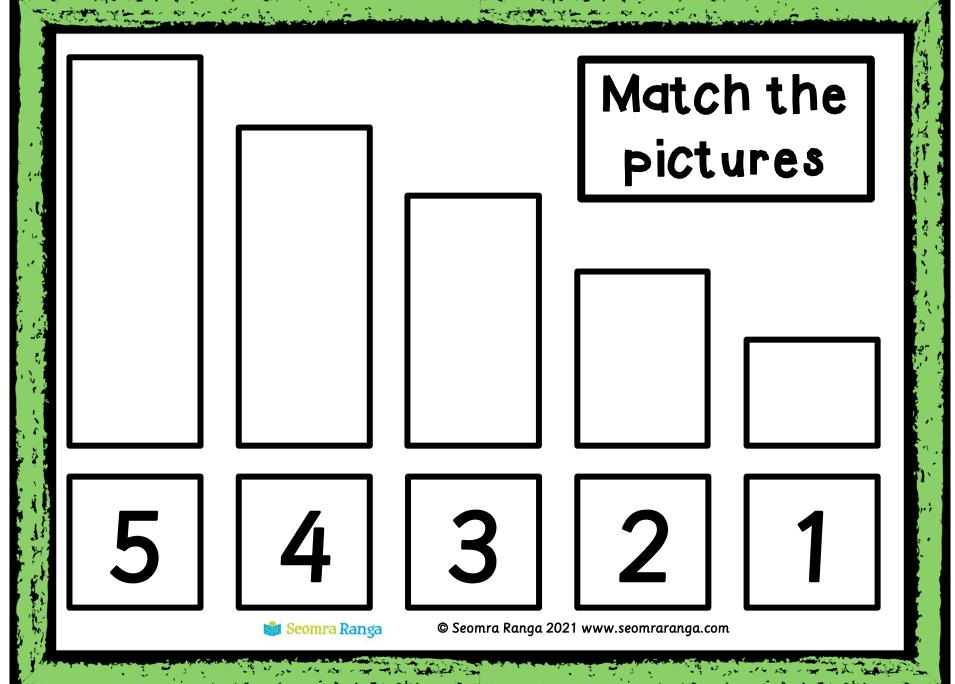








Seomra Ranga







Match the numbers















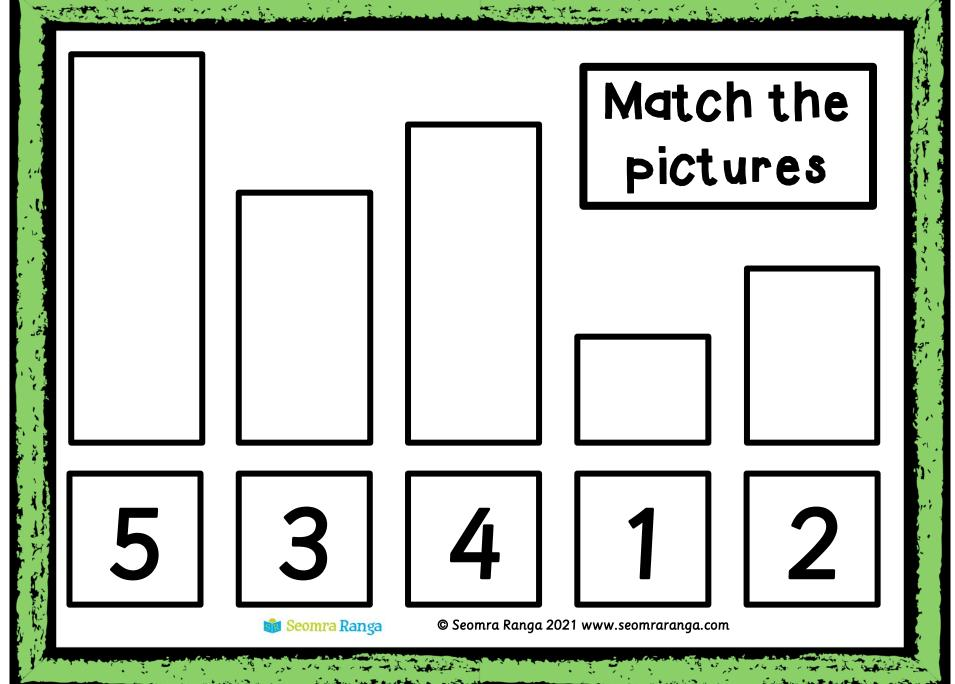


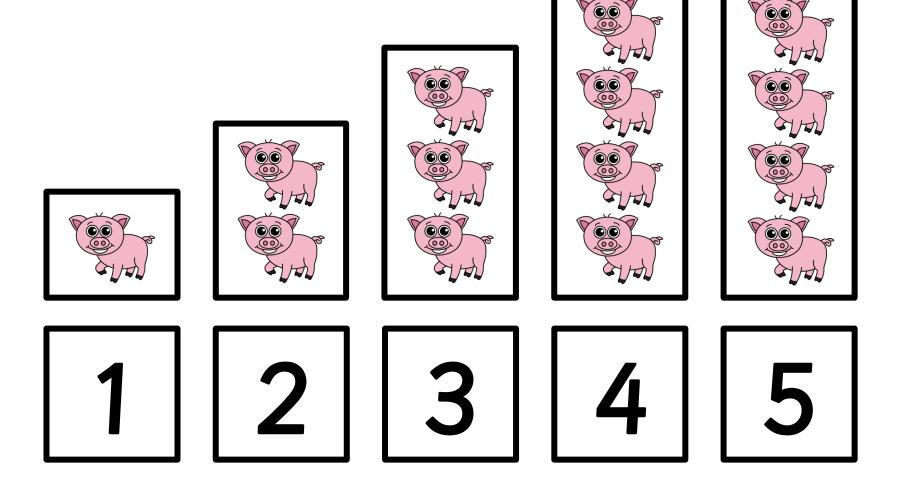












Number-Picture Matching

Numbers 1-5

This activity is aimed at infant or SEN/ASC pupils at the beginning of work on numeracy. Laminate pages 1-7; cut out the images/number boxes on page 8 and laminate those also.

Use page I as your teaching page to teach the numbers I-5. Place Velcro in the blank boxes on pages 2-7 as well as to the rear of the images/number boxes from page 8.

Pupils then have to match the numbers to the pictures on page 2 and match the pictures to the numbers on page 3. When they are confident with those activities, do the activities on pages 4-5 where the images/numbers are in reverse order and the activities on pages 6-7 where the images/numbers are mixed up.

Resources used in this file from:



https://www.teacherspayteachers.com/ Store/Hello-Literacy



https://www.teacherspayteachers.com/ Store/Kb-Konnected



https://www.teacherspayteachers.com/ Store/Zip-a-dee-doo-dah-Designs