











Draw a Picture

Sequencing Activities











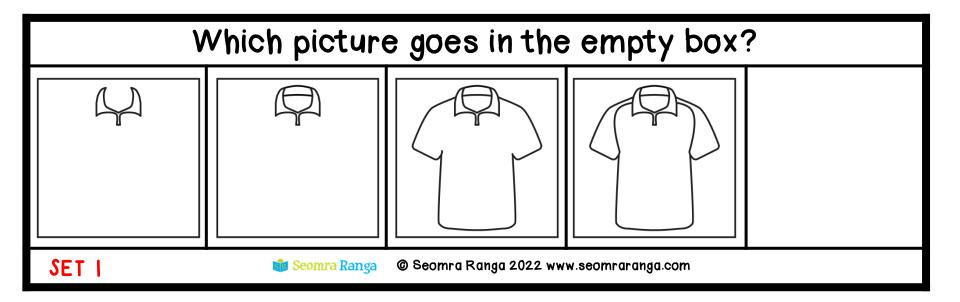


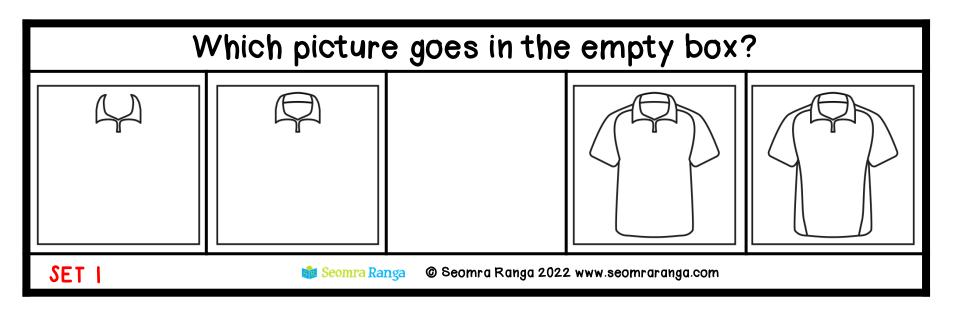


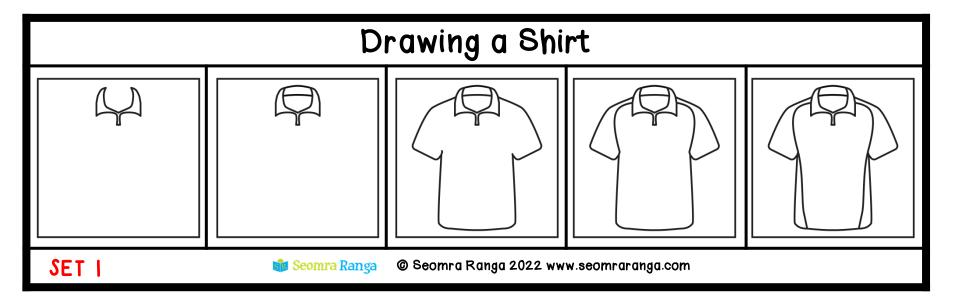




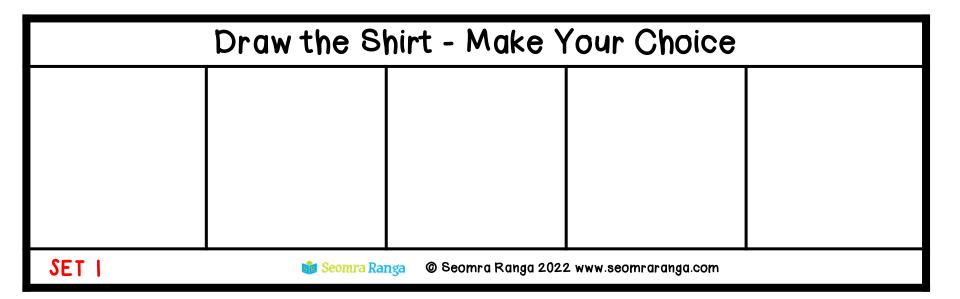


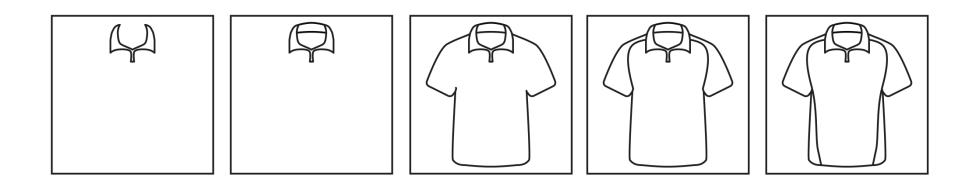








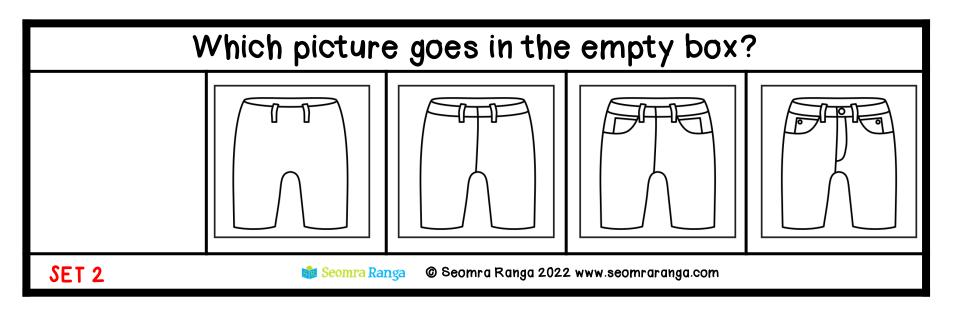
Draw the Shirt						
SET I	Seomra Ranga © Seomra Ranga 2022 www.seomraranga.com					







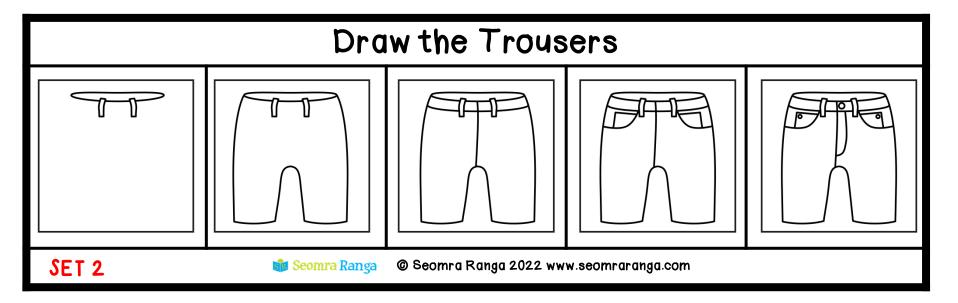




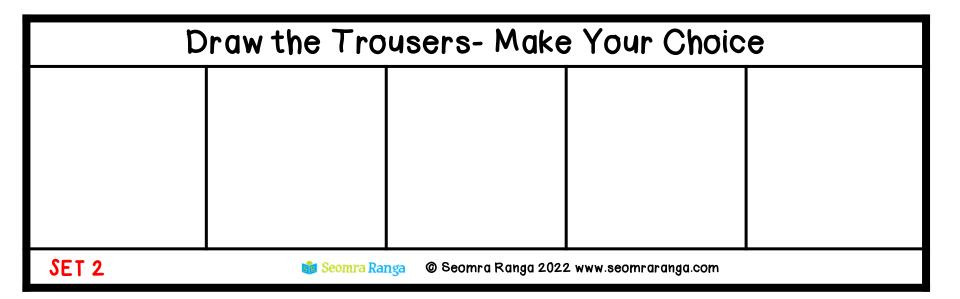





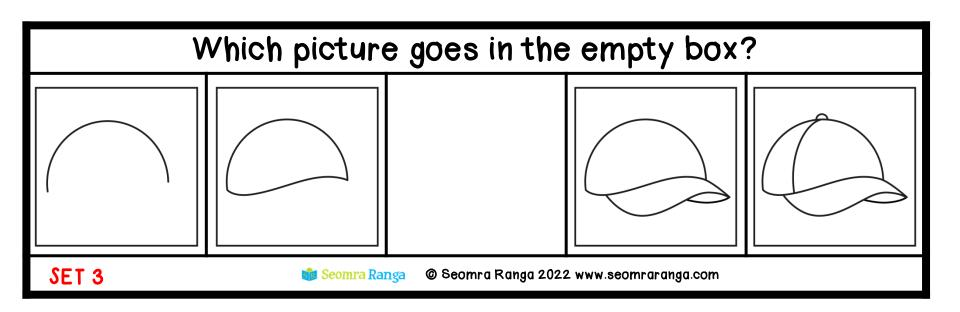





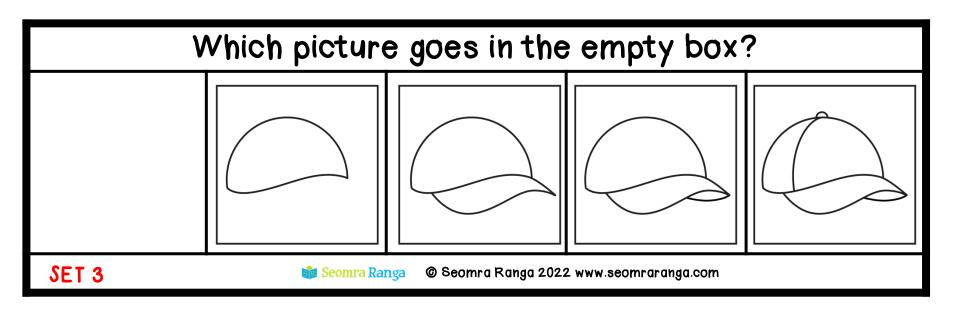
Draw the Trousers						
SET 2	🐞 Seomra Rar	nga 🏻 🕲 Seomra Ranga 2022	2 www.seomraranga.com			




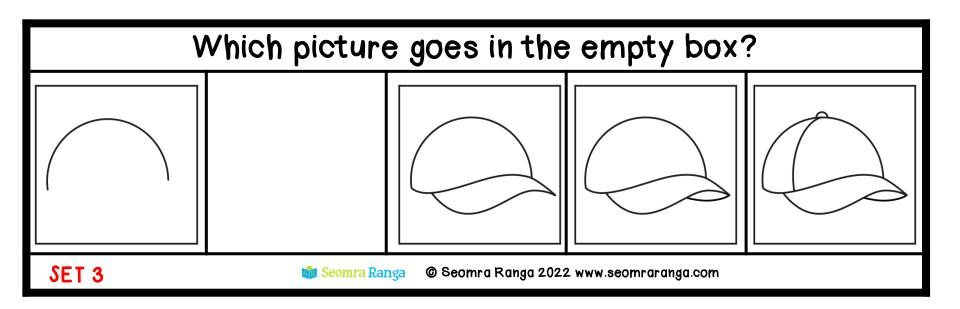







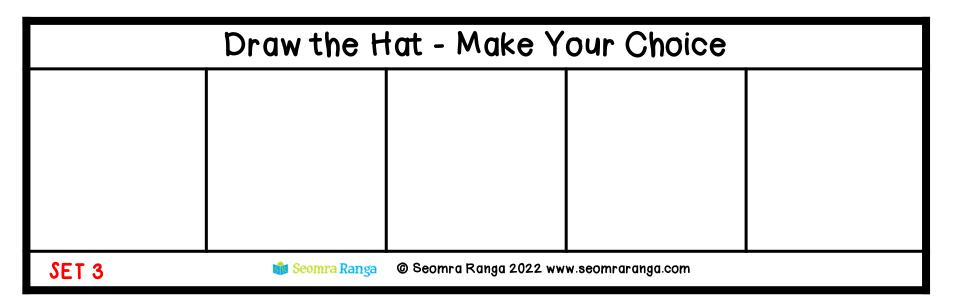


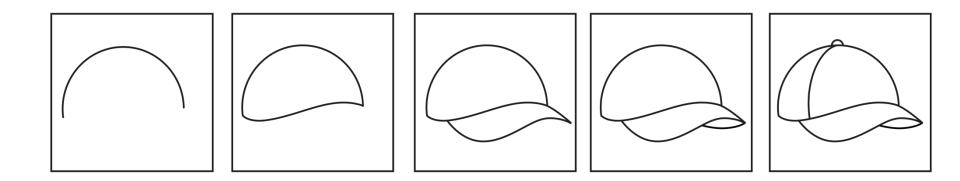









Draw the Hat						
SET 3	Seomra Ranga © Seomra Ranga 2022 www.seomraranga.com					




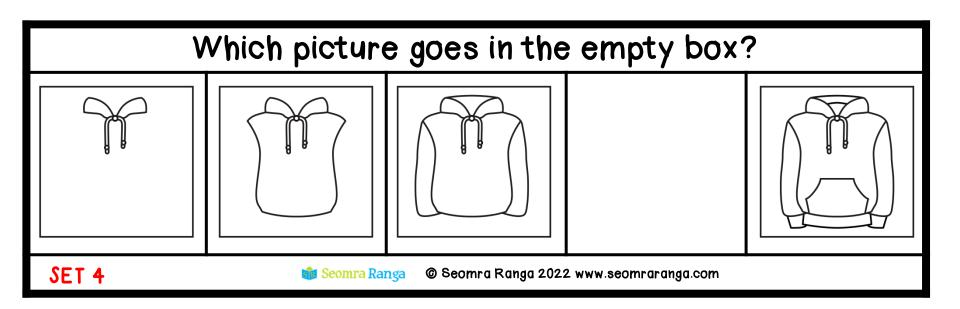





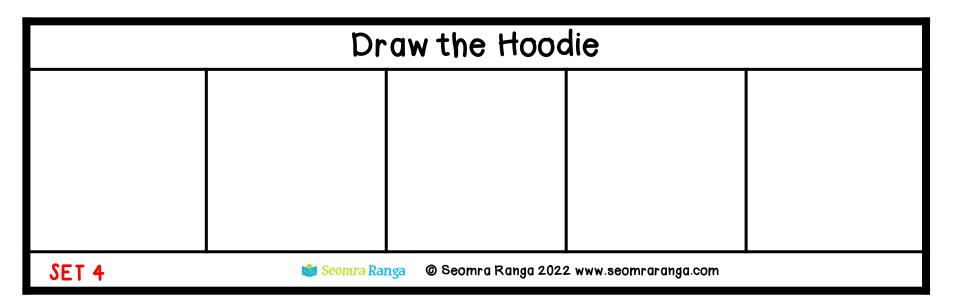




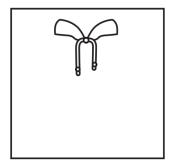






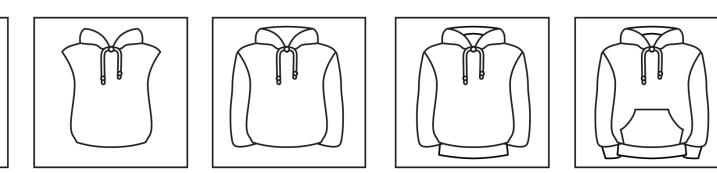














For Your Information

Thank you for downloading this Seomra Ranga resource. We hope that you find it practical and useful in your classroom.

Please be aware of the following conditions before using this resource.

Please DO:

- * Print and copy this resource so that you can use it with your pupils.
- * Make this resource available to your pupils in a private enclosed online space eg. Google Classroom, Seesaw, Edublogs etc.
- * Tell others if you have found it useful.

Please DO NOT:

- * Copy or share this resource (in part or whole) with others who have not joined our website. By becoming a member for themselves, they will help the site develop into the future.
- * Make this resource available on your school website for anyone to download.
- * Share this resource with other teachers in online groups eg. Facebook Groups, WhatsApp Groups etc.

Kind regards, Seomra Ranga

Sequencing Activity

This resource is aimed at younger pupils and SEN/ASC pupils. It is to be used to assist pupils in the correct sequence of events, in this case, the steps for drawing pictures of clothes. There are four sets of sequencing activities in this pack for pupils to complete in the correct sequence.

There is a blank space in each card and the pupil is asked to identify which of the spare cards would complete the sequence correctly.

For each activity, cut out the eight long cards and the six small cards and laminate all. Affix Velcro to the blank boxes on the long cards and to the rear of the small picture cards. Place all the small pictures on the Choice Card for pupils to make their selections.

There is a full blank sequence strip to give the pupil an opportunity to sequence all five pictures at once.

This activity could be done on a on-to-one teaching basis or it could equally be used at a literacy station during Station Teaching. It could also be used as a cut and paste activity. This activity would also be suitable as an independent task to be completed by the pupil in their work station.

Resources used in this file from:



https://www.teacherspayteachers.com/ Store/Hello-Literacy



https://www.teacherspayteachers.com/ Store/Hidesys-Clipart