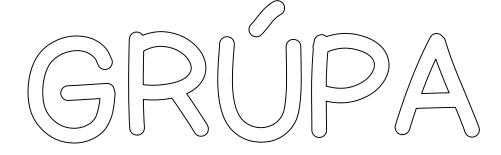
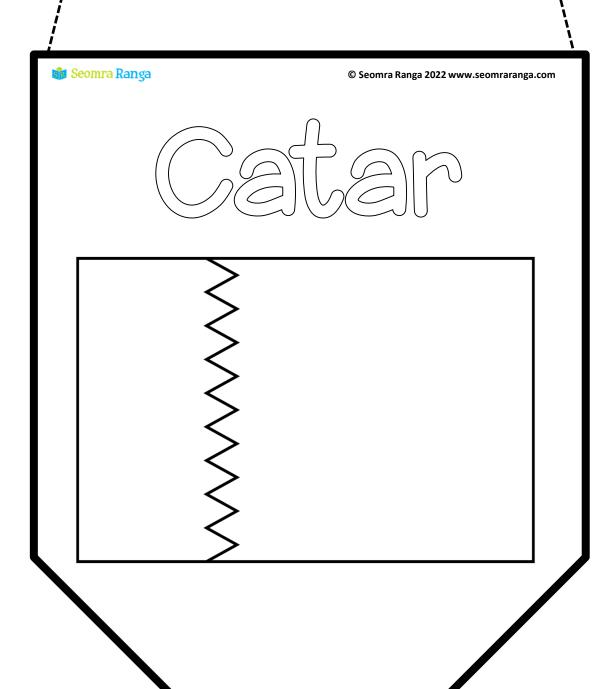
© Seomra Ranga 2022 www.seomraranga.com

Corn an

Domhain



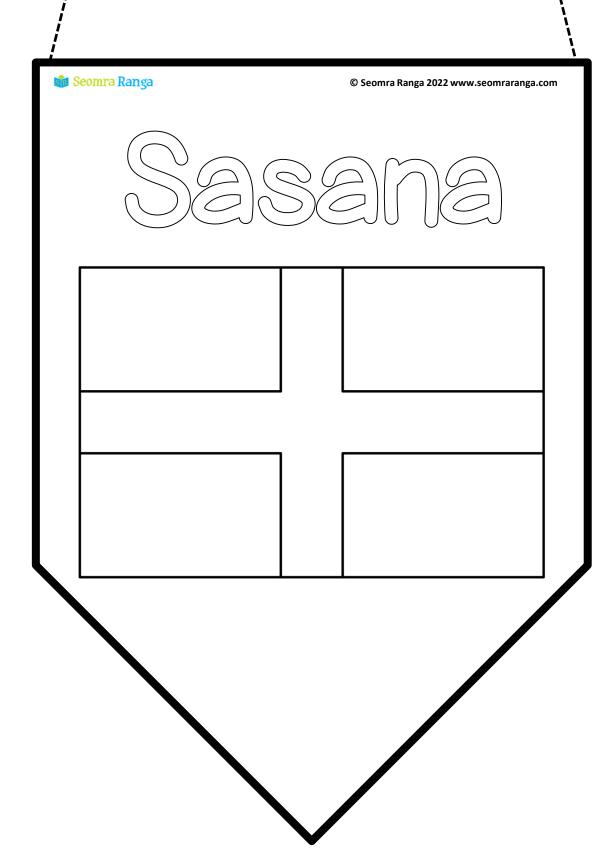




© Seomra Ranga 2022 www.seomraranga.com

An tSeineagáil








© Seomra Ranga 2022 www.seomraranga.com

An larain




miculasiculasiculasiculasiculasiculasiculasiculasicul






© Seomra Ranga 2022 www.seomraranga.com

An Bhreatain Bheag









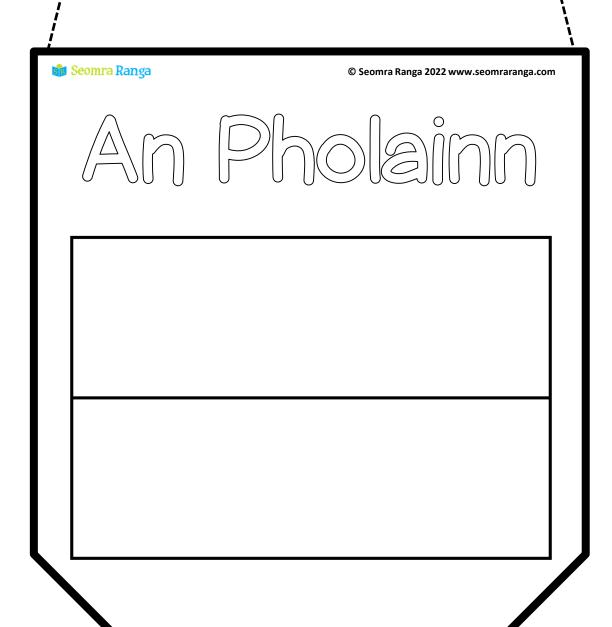
© Seomra Ranga 2022 www.seomraranga.com


An Araib Shádach




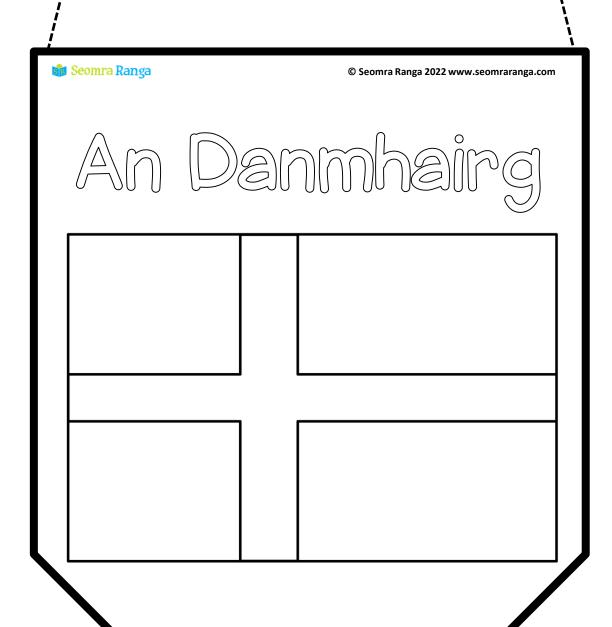































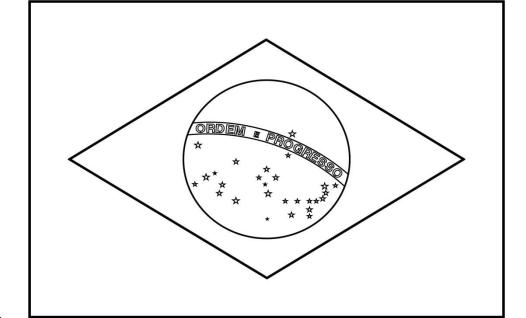







© Seomra Ranga 2022 www.seomraranga.com


An Bhrasall





© Seomra Ranga 2022 www.seomraranga.com

An tseirbia





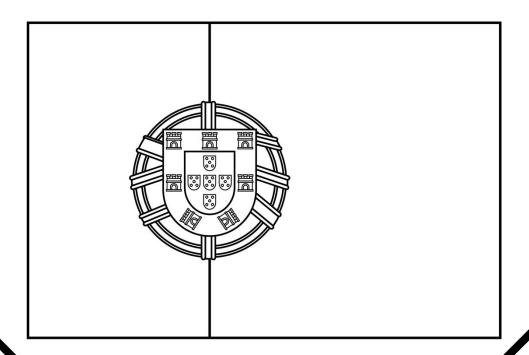







© Seomra Ranga 2022 www.seomraranga.com

An Phoirtaingéil

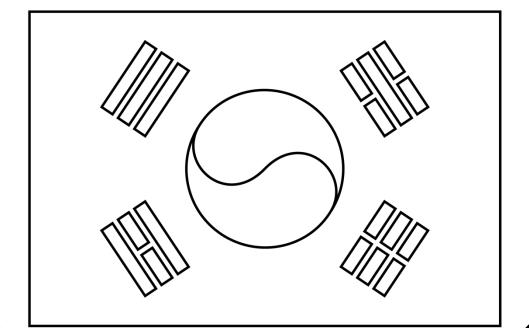






© Seomra Ranga 2022 www.seomraranga.com

Pob. Na Cóiré



For Your Information

Thank you for downloading this Seomra Ranga resource. We hope that you find it practical and useful in your classroom.

Please be aware of the following conditions before using this resource.

Please DO:

- Print and copy this resource so that you can use it with your pupils.
- Make this resource available to your pupils in a private enclosed online space eg. Google Classroom, Seesaw, Edublogs etc.
- Tell others if you have found it useful.

Please DO NOT:

- Copy or share this resource (in part or whole) with others who
 have not joined our website. By becoming a member for
 themselves, they will help the site develop into the future.
- Make this resource available on your school website for anyone to download.
- Share this resource with other teachers in online groups eg. Facebook Groups, WhatsApp Groups etc.

Kind regards, Seomra Ranga



Resources used in this file from:



https://www.teacherspayteachers.com/ Store/Hello-Literacy



https://www.teacherspayteachers.co m/Store/Dancing-Crayon-Designs

If you are fixing the bunting to a display board, cut around the chevron shape only.

If you are fixing the bunting onto a display line, cut around the chevron including the dotted line section. Then fold the dotted line section over the display line and staple.