04		
5	·A	7
	· AF	1
William		
	May 1	

# Hallowe'en


Name:

Date:

Count the Room



Find the pictures on the cards around the room and write the number below







04		
5	·A	7
	· AF	1
William		
	May 1	


Name:

Date:

Count the Room



Find the pictures on the cards around the room and write the number below







04		
5	·A	7
	· AF	1
William		
	May 1	


Name:

Date:

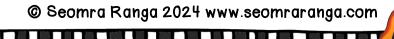
Count the Room



Find the pictures on the cards around the room and write the number below







4	·A	1
	10	
WALL		


Name:

Date:

Count the Room



Find the pictures on the cards around the room and write the number below







04		
5	·A	7
	· AF	1
William		
	May 1	


Name:

Date:

Count the Room



Find the pictures on the cards around the room and write the number below







04		
5	·A	7
	· AF	1
William		
	May 1	

# Hallowe'en

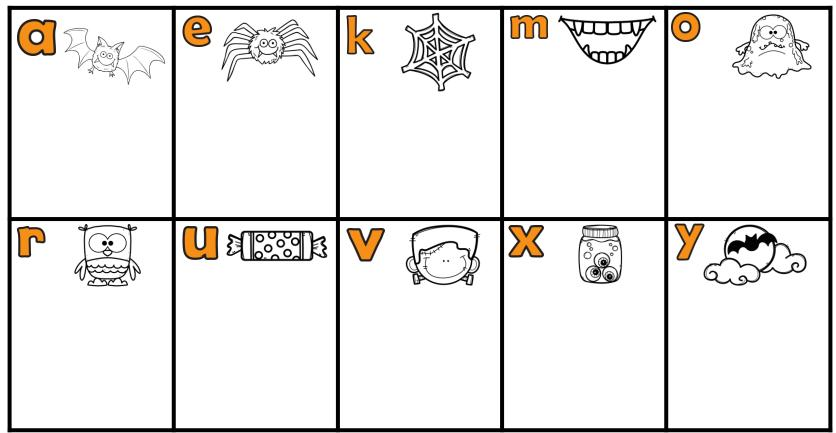
Name:

Date:

Count the Room



Find the pictures on the cards around the room and write the number below







04		
5	·A	7
	· AF	1
William		
	May 1	


Name:

Date:

Count the Room



Find the pictures on the cards around the room and write the number below







04		
5	·A	7
	· AF	1
William		
	May 1	


Name:

Date:

Count the Room



Find the pictures on the cards around the room and write the number below







0/		
5	÷ A	
	1571	
West,	und I	




Date:

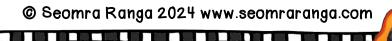
Count the Room



Find the pictures on the cards around the room and write the number below








4	·A	١
	-7/1	
W		
_	Men	



Date:

Count the Room

Find the pictures on the cards around the room and write the number below





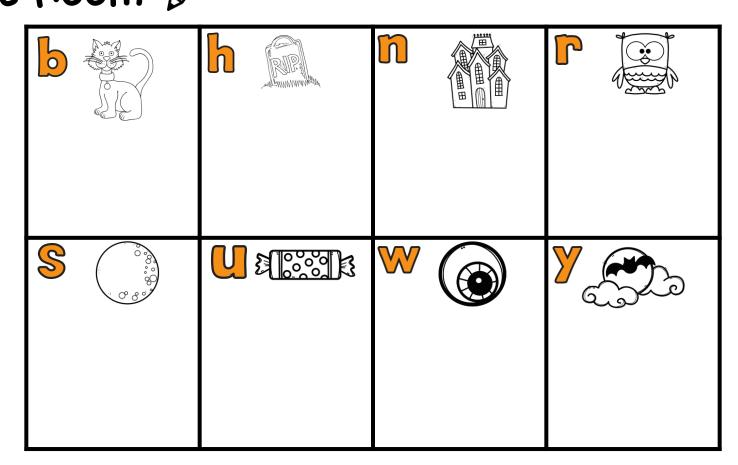


4	·A	١
	-7/1	
W		
_	Men	

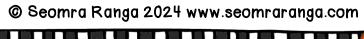
N	a	m	e
---	---	---	---

Date:

Find the pictures on the cards around the room and write the number below





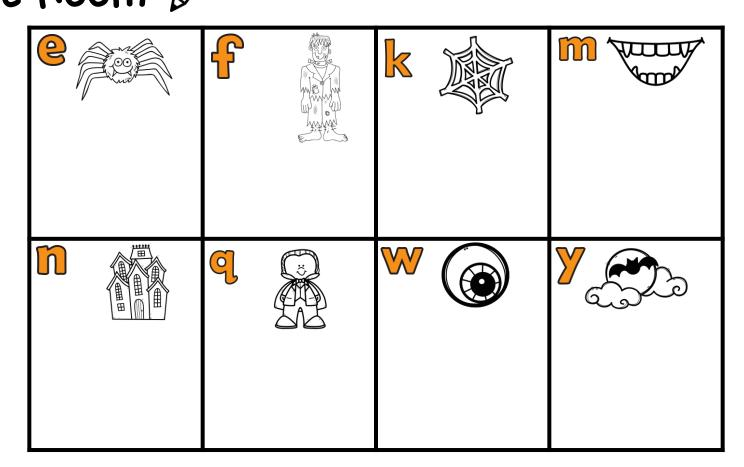


4	·A	١
	-7/1	
W		
_	Men	

N	a	m	e
---	---	---	---

Date:

Find the pictures on the cards around the room and write the number below





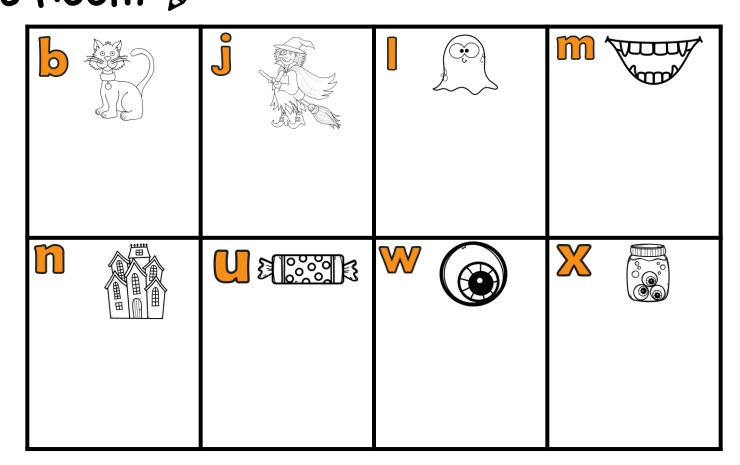


4	·A	١
	-7/1	
W		
_	Men	

N	a۱	m	e
---	----	---	---

Date:

Find the pictures on the cards around the room and write the number below








0/		
4	·A	1
	- 7	1
William		
	110	

N	a	m	e
---	---	---	---

Date:

Find the pictures on the cards around the room and write the number below





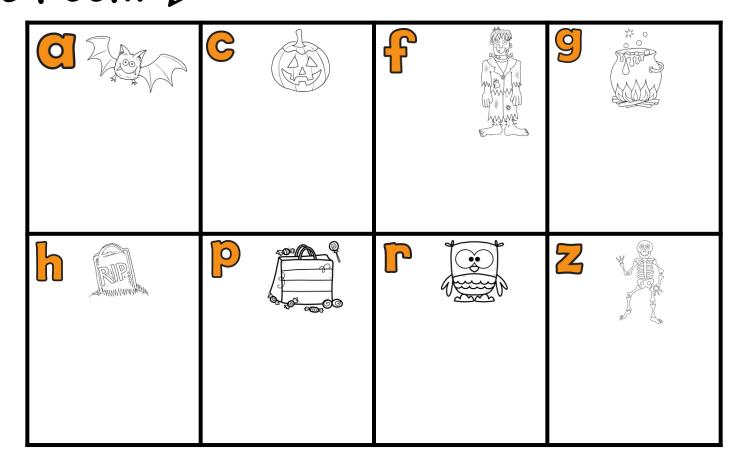


4	·A	١
	-7/1	
W		
_	Men	

N	a	m	e
---	---	---	---

Date:

Find the pictures on the cards around the room and write the number below





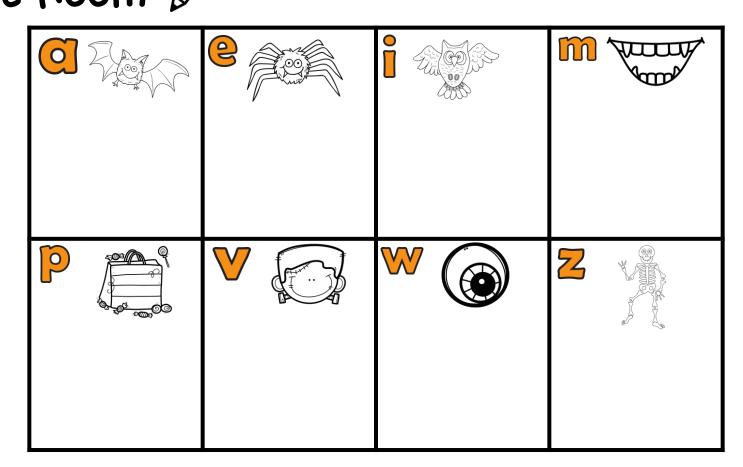


4	·A	١
	-7/1	
W		
_	Men	

N	a	m	e
---	---	---	---

Date:

Find the pictures on the cards around the room and write the number below








04		
5	:A	1
	- 1	
William		
	Melle	


the Room



Date:

Find the pictures on the cards around the room and write the number below








0/	
5	:A
	13
No.	The same of the sa

the Room



Date:

Find the pictures on the cards around the room and write the number below








0/	
5	:A
	13
No.	The same of the sa

N	a	m	e
---	---	---	---

Date:

Count the Room

Find the pictures on the cards around the room and write the number below








0/		
5	÷A	
	100	
No.	and I	

N	a	m	ne	•
•		• •	•	•

Date:

Find the pictures on the cards around the room and write the number below







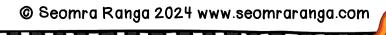


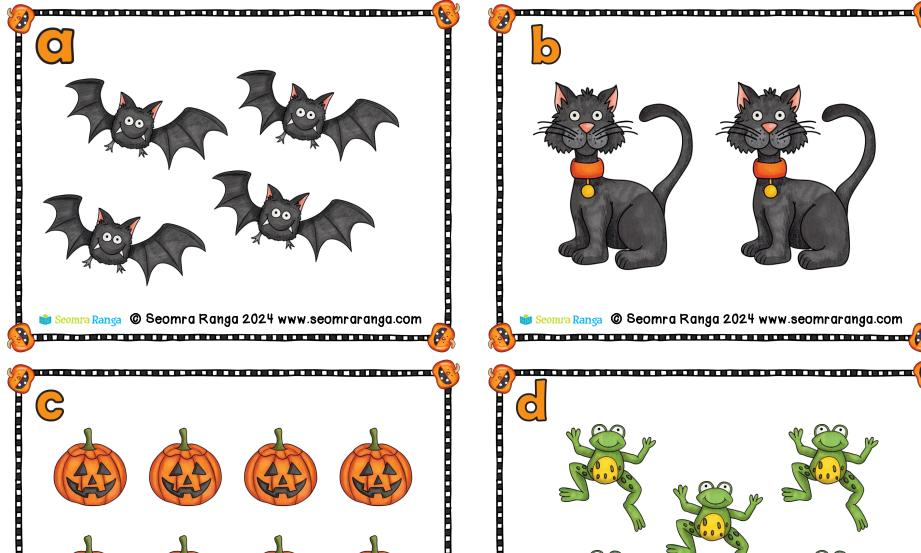


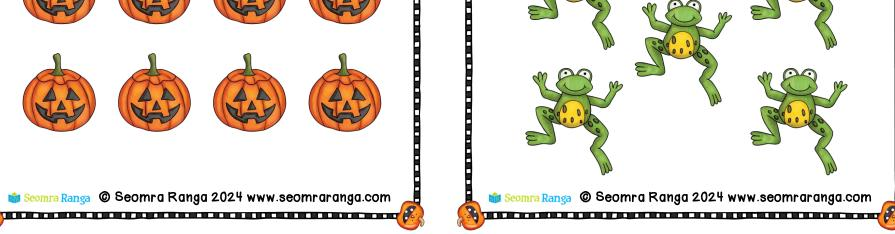
#### **ANSWERS**

a	4
Ф	2
C	8
d	5
е	1
f	3
9	6
h	10
i	7
j	9
K	1
1	10
m	2

n 3 o 5 p 6 q 4 r 9 s 8 t 7 u 6 v 2 w 9 x 4 y 3 z 5		
p       6         q       4         r       9         s       8         t       7         u       6         v       2         w       9         x       4         y       3	n	3
q 4 r 9 s 8 t 7 u 6 v 2 w 9 x 4 y 3	0	5
r 9 s 8 t 7 u 6 v 2 w 9 x 4 y 3	р	6
s 8 t 7 u 6 v 2 w 9 x 4 y 3	q	4
† 7 u 6 v 2 w 9 x 4 y 3	r	9
u 6 v 2 w 9 x 4 y 3	S	8
v 2 w 9 x 4 y 3	t	7
w 9 x 4 y 3	u	6
х 4 у 3	V	2
у 3	w	9
	x	4
<b>z</b> 5	٧	3
	Z	5









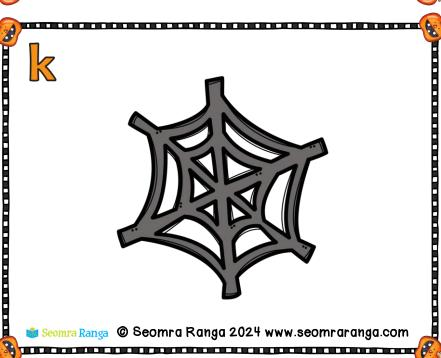



















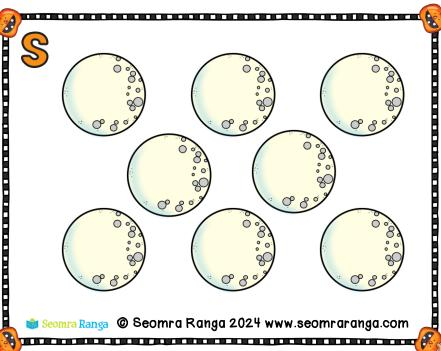








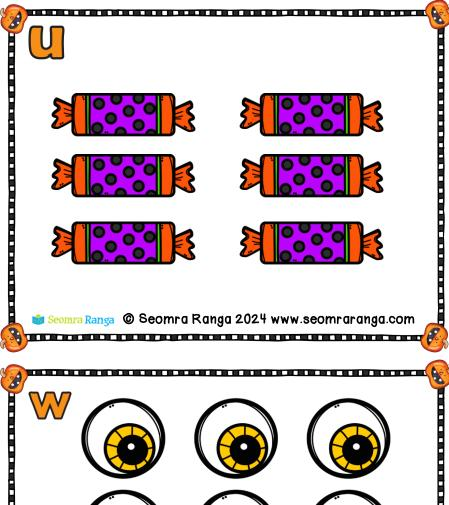




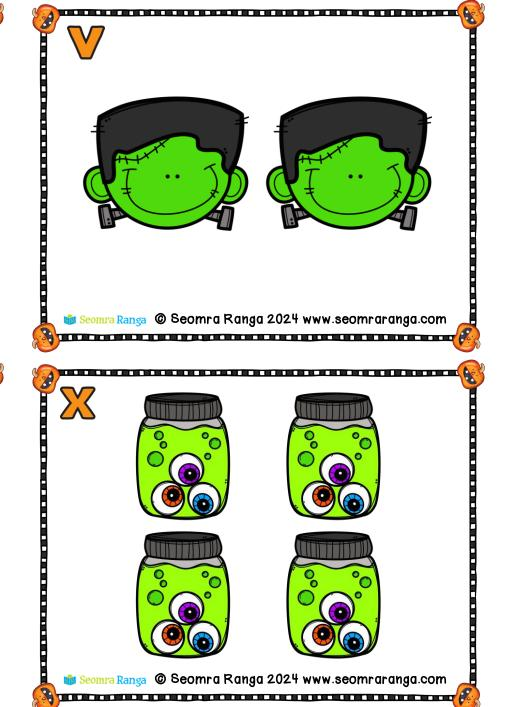






















#### For Your Information

Thank you for downloading this Seomra Ranga resource. We hope that you find it practical and useful in your classroom.

Please be aware of the following conditions before using this resource.

#### Please DO:

- Print and copy this resource so that you can use it with your pupils.
- Make this resource available to your pupils in a private enclosed online space eg. Google Classroom, Seesaw, Edublogs etc.
- Tell others if you have found it useful.

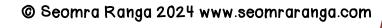
#### Please DO NOT:

💼 Seomra Ranga

- Copy or share this resource (in part or whole) with others who have not joined our website. By becoming a member for themselves, they will help the site develop into the future.
- Make this resource available on your school website for anyone to download.
- Share this resource with participants on any sort of course
- Share this resource with other teachers in online groups eg. Facebook Groups, WhatsApp Groups etc.

Kind regards, Seomra Ranga









#### Resources used in this file from:



https://www.teacherspayteachers.com/ store/teachers-toolkit



https://www.teacherspayteachers.com/ store/bunny-on-a-cloud



https://www.teacherspayteachers.com/ Store/Dancing-Crayon-Designs



https://www.teacherspayteachers.com/St ore/Kate-Hadfield-Designs



https://www.teacherspayteachers.com/sto re/educlips-clip-art



https://www.teacherspayteachers.com/ Store/Hello-Literacy



https://www.teacherspayteachers.com/sto re/krista-wallden-creative-clips-clipart



